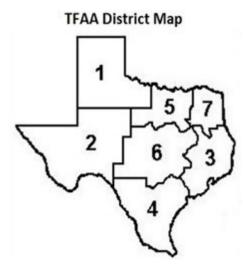
TFAN

Texas Field Archery News **April 2025**



2025 TFAA Field Governor Nominations

Field Governors for Districts 1, 3, 5, and 7 are up for election/re-election. All Candidates (including incumbents) need to be nominated by district members. There will be a vote for any positions with multiple nominees.



District 1:Dallam, Sherman, Hansford, Ochiltree, Lipscomb, Hartley, Moore, Hutchinson, Roberts, Hemphill, Oldham, Potter, Carson, Gray, Wheeler, Deaf Smith, Randall, Armstrong, Donnley, Collingsworth, Parmer, Castro, Swisher, Briscoe, Hall, Childress, Hardeman, Bailey,
Lamb, Hale, Floyd, Motley, Cottle, Foard, Wilbarger, Wichita, Cochran,
Hockley, Lubbock, Crosby, Dickens, King, Knox, Baylor, Archer, Yoakum,
Terry, Lynn, Garza, Kent, Stonewall, Haskell, Throckmorton, and Young
District 3:Matagorda, Wharton, Colorado, Fayette, Austin, Walley, Foot Bond,
District 3:Matagorda, Debatters, Lynn, Garte, Walley, Foot Bond,

Burleson, Brazos, Robertson, Leon, Madison, Grimes, Waller, Fort Bend, Brazoria, Harris, Montgomery, Walker, Houston, Trinity, Polk, San Jacinto, Liberty, Chambers, Galveston, Jefferson, Orange, Hardin, Newton, Jasper and

District 5: Shackelford, Callahan, Eastland, Erath, Stephens, Palo Pinto, Jack, Clay, Montague, Wise, Parker, Hood, Somervell, Johnson, Tarrant, Denton, Cooke, Grayson, Collin, Dallas, Ellis, Navarro, Kaufman, Rockwall, Hunt and

District 7:Lamar, Delta, Hopkins, Rains, Van Zandt, Henderson, Freestone, Anderson, Cherokee, Smith, Wood, Franklin, Red River, Titus, Camp, Upshur, Gregg, Rusk, Nacogdoches, Angelina, San Augustine, Sabine, Shelby, Panola, Harrison, Marion, Morris, Cass and Bowie

our Name:	
our District:	
ield Governor Nominee for your district:	

Mail Nominations to: Betty Johnson, 1823 Yosemite Way, Longview, TX 75605. Nominations must be postmarked by April 17, 2025.



From the President

We had our largest Indoor State Tournament *ever* in March, with thirteen new state records set. A big **Thank You** to the army of volunteers that helped make a shoot this size run so smoothly. Also, *thank you* to Cinnamon Creek Ranch for hosting the tournament and to their many assistants.

We had almost six hundred archers earn a SYWAT plaque this year. If you didn't pick up your plaque at the state tournament, contact your district Field Governor to make arrangements to get it.

Rendyn Brooks was the winner of the \$5,000.00 TFAA scholarship this year. Thank you to the eight candidates who applied for the scholarship this year.

Congratulations to Bubba Bateman, winner of the David Hughes Memorial bare bow contest this year. This is awarded to the person that shoots the highest bare bow score at state. Also, thanks go out to Cheyenne McBride, Tom Ramsbacher, and Rick Stonebraker for sponsoring the contest this year.

The weather is getting nice, and we are now into our Outdoor Field season. Field is the favorite archery element of many. If you have never tried it, find an outdoor SYWAT tournament near you and check it out. The Outdoor State Tournament this year will be hosted by Irving Bowhunters Association, IBA, the last weekend of June.

Supporting TFAA

Jay Lindsey



THOUGHTS AND PRAYERS...

Please keep these TFAA members in your thoughts and prayers:

Ande Rushing, recovering from knee surgery

Dave Barnsdale & family, in the loss of his wife Sharon

Clyde Miller, medical issues

Dean Vinson's wife, COPD

Dee Gregory, cancer

Dennis Balusek, multiple medical issues and more surgeries

If you know of other members with medical issues, please let us know so we can add them to this list.



Attention Parents of Youth Shooters

Please note NFAA/TFAA rules state that an archer moves up to a higher age division on their birthday. This means that if your child will have a birthday between now and the start of our State Championship, they must shoot in the higher age division for the remainder of the SYWAT season and in the state shoot. In anticipation of this, you are allowed to move your child up in age division during or at the start of the SYWAT season. Once a shooter moves up in age division, they must remain in that division. Please see your Field Governor at one of the SYWAT shoots if you have questions or email info@texasfieldarchery.org.

NFAA/TFAA Age Divisions

Division	Age Range	Distance Shot Indoor	Max Distance Outdoor
Cub	8-11	10 Yards	30 Yards
Youth	12-14	20 Yards	50 Yards
Young Adult	15-17	20 Yards	Adult Distances

From District 5

In March, we completed a great TFAA, Shoot Your Way Across Texas ("SWYAT") indoor season with the TFAA Indoor State Championship Tournament. Approximately 450 shooters competed at the tournament held at Cinnamon Creek Ranch, which was the largest National Field Archery Association indoor championship in the country.

Now, we start my favorite time of year, TFAA Field Season. District 5 will host SYWATs at Cowtown and at Irving Bowhunters Association ("IBA") to be followed by the TFAA State Field Championship the weekend of June 28 at Irving Bowhunters Association. Field archery is challenging, a lot of fun, and I hope to see many of you participating in the upcoming Field season. Also, it would be great to see TFAA archers at the NFAA Southern Field Sectionals in Louisiana, and at NFAA Field Nationals in Pennsylvania.

If you have not participated before, please come and join us. Field season competition requires archers to shoot 112 arrows at four different size targets depending on the distance, which goes from 30 feet to 80 yards. Cubs (ages 8-11) and Youth shoot from closer distances. Field SYWATs are fun and are a great introduction for beginner archers. SYWATs are friendly but do offer stiff competition for more advanced shooters preparing for the season ending TFAA State Field Championship in June at IBA. You are invited to check out the entire SYWAT schedule and other details on Texasfieldarchery.org.

Steve Bergh
TFAA Field Governor, District 5





Congratulations to our Youth Archers on their first 300 score

Archer	Class	Score	х	Shop
Shackelford, Adam	YAMFS	300	53	Texas Archery - 1
Gant, Beau	YAMFS	300	47	Archery Country - 1
Rohilla, Rhythm	YAMFS	300	53	Cinnamon Creek - 1
Richards, Grayson	YAMFS	300	49	Cinnamon Creek - 1
Ross, Gianna	CFFS	300	50	Archery HQ - 1
Miller, Guinavyre	CFBHFS	300	37	AISD - 1
Mott, Lexi	YAFFS	300	50	AISD - 1
Ross, Noah	YMFS	300	42	Archery Country - 1
Manzanares, Joshua	YMFS	300	47	Alvarado - 1
Hurst, Kenadi	YAFFS	300	38	Armstrong County - 2
Sabari, Vivin	CMFS	300	49	AISD - 2
Berger, Riley	CMFS	300	51	Texas Archery - 2
Caelan, Shanklin	YAMFSLR	300	44	Texas Archery - 2
Chan, Ethan	YAMFSLR	300	28	Texas Archery - 2
Alguesva, Dax	YAMFS	300	57	Dark Horse - 2
Jarrett, Benjamin	YAMFS	300	40	Leading Edge Archery-2
De La Garza, Arabella	CFBHFS	300	44	Day-1 Southern Sectionals
Thompson, Nash	YMFS	300	52	Day-1 Southern Sectionals
Lands, Alvery	YAFFS	300	39	Day-1 Southern Sectionals
Coffey, Grace	CFFS	300	53	Saddle River Range - 2
Massie, Jack	YAMBHFS	300	43	Bass Pro - 2
Schleifer, Elise	YFFS	300	40	Texans Archery Club - 2

If you have not received your pin, contact your TFAA Field Governor

Scholarship Committee Report

Commencing 2018, TFAA has awarded scholarships to deserving young men and women who have demonstrated academic, community and archery success. Currently, each year TFAA awards one scholarship to a high school senior in the amount of \$5,000. On March 2, during the TFAA Indoor State Championship Tournament, we announced the winner for this year: Rendyn Brooks. The Scholarship Committee received eight applications from some amazing high school seniors which made the decision to select the winner difficult, but based on her academic record, archery achievements, school activities, extraordinary community service, and a good final interview, we selected Rendyn.

TFAA, a non-profit corporation holds approximately \$35,000 in the TFAA Scholarship Fund, but the short-term goal is to increase the fund to \$100,000 and operate as endowment disbursing 5% annually. In the following few years, it is the goal to increase the endowment fund to \$1,000,000 so that scholarships in the cumulative amount of \$50,000 may be awarded to deserving TFAA high school seniors. That will be awesome. To further these goals TFAA is hereby respectfully asking for donations to the TFAA Scholarship Fund.

A great way to support the TFAA Scholarship Fund is by gift from your Will or Trust. Would you consider doing that? Another great way to support the TFAA Scholarship Fund is by running a charity event, such as was done by Alvarado Archery last January; that event raised \$1,700 which was donated to the TFAA Scholarship Fund in honor of Ayden Randle.

Donations, in any amount may be mailed to Betty Johnson, TFAA Secretary/Treasurer, 1823 Yosemite Way, Longview, TX, 75605. Please direct any questions concerning the TFAA Scholarship Fund, to myself, Steve Bergh, Scholarship Committee, by email slbkmb@aol.com, or by text (714) 788-8826. Thank you for prayerfully considering support for the TFAA Scholarship Fund.



TFAA By-Laws Addition

The TFAA Board of Directors met recently and adopted the following to the TFAA By-Laws:

No Dogs at TFAA State Events: With the exception of Service Animals as described herein, No dogs, or other animals are allowed at TFAA State Events.

Service Animals: Service animals are defined as dogs that are individually trained to do work or perform tasks for people with disabilities. Examples of such work or tasks include guiding who are blind, alerting people who are deaf, pulling a wheelchair, or alerting and protecting a person who is having a seizure, reminding a person with mental illness to take prescribed medications, calming a person with Post Traumatic Stress Disorder (PTSD) during an anxiety attack, or performing other duties. Service animals are working animals, not pets. The work or task a dog has been trained to provide must be directly related to the person's disability. Dogs or other service animals whose sole function is to provide comfort or emotional support do not qualify as service animals under the Americans with Disabilities Act (ADA).

Note: Per TFAA Policy, Emotional Support Animals, which differ from Service Animals, do not enjoy the same legal status as service animals per the ADA, and are not allowed on the field of play.

Where Service Animals Are Allowed: Per the ADA, State and local governments, businesses, and nonprofit organizations that serve the public generally must allow service animals to accompany people with disabilities in all areas of the facility where the public is normally allowed to go. At TFAA Archery events, service animals are allowed in the archers' area, which is defined as any place the archer is allowed. Archers needing accommodation outside of these guidelines are to be managed on a case by case basis.

Service Animals Must Be Under Control: Per the ADA, service animals must be harnessed, leashed, or tethered, unless these devices interfere with the service animal's work or the individual's disability prevents using these devices. In that case, the individual must maintain control of the animal through voice, signal, or other effective controls.

Service animals should always demonstrate the following behaviors:

- Be focused on their handler
- Have a stable, even temperament
- Remain quietly by their handler's side
- Ignore distractions
- Present professional
- Keep their nose to themselves
- Respond promptly to handler's cues and directions

Inquiries, Exclusions, Charges and Other Specific Rules Related to Service Animals: When it is not obvious what service an animal provides, only limited inquiries are allowed. Staff may ask two questions: (1) is the dog a service animal required because of a disability, and (2) what work, or task has the dog been trained to perform. Staff cannot ask about the person's disability, require medical documentation, require a special identification card or training documentation for the dog, or ask that the dog demonstrate its ability to perform the work or task.

Note: This policy is based on the USA Archery policy updated December 2023.

Vegas Style Shoot

Fingers / NO Sights / No Releases / Compounds !!!! 90% Pay Back

Entry Fee for Shoot: \$250.00 Club gets \$25.00 / \$225.00 goes in the pot for pay back !!!! We will Shoot the Vegas Face at 20 yards Indoor, 3 Days / 30 Arrows Each Day for a 900 Round.

30 Shooters:

1st \$1,400/ 2nd \$1,200/ 3rd \$1,000/ 4th \$800/ 5th \$600/ 6th \$400/ 7th \$300/ 8th \$200/ 9th \$100 MY Coffee IS FREE !!!! My lights are better too !!!! We have 15 wooded acres outdoor field course. So if you like Tent Camping the range will be closed at that time for Tent Camping. Recurves may join us! But will compete against compounds!

Send me your thoughts

I'm doing this for the BH and BB

E. W. Bateman & Co. 23655 FM 306

Bubba Bateman Canyon Lake Texas 210 393 4168 78133

earle04@gvtc.com

These are the dates I'm thinking of.
Jan 30/31/feb 1st. Feb. 6/7/8
Feb13/14/15 Feb20/21/22
Or we have it Same Dates as Vegas !!!!

WHAT'S YOUR SAY ?

Bubba Bateman

* Congratulations *

New Indoor Records - 2025

Division	Name	Score	Х	Notes
CMFS	Sabari, Vivin	600	118	Tied Record
CMBBR	Kollu, Eeshwar	568	39	
CFBBR	Gros, Adda	533	26	
YFBBR	Butt, Ayana	526	22	
YAMBBR	Kole, TJ	498	19	
YAFFSLR	Yi, Madelyn	589	62	
AMFS	Dorcas, Wyatt	600	120	
SSMBB	Bateman, Bubba	584	60	
SSFBBR	Wilhite, Rebecca	382	5	EST REC
SSFTRAD	Hanson, Anna	498	11	
SSFFSLR	Riggs, Cher	511	20	
MSMFSLR	Tanner, Mark	549	26	
MSFBB	Wall, Rhonda	494	17	

TFAA Scholarship Winner Rendyn Brooks



Congratulations Big Buck Contest Winners



Kirk Bond - Adult and

Connor Goehring - Youth





TFAA State Indoor Championship Results 2025

otal X 118 103 42 28 14 20 21
118 103 42 28 14 20
118 103 42 28 14 20
103 42 28 14 20
42 28 14 20
28 14 20
14 20
20
21
tal X
101
74
79
63
55
50
36
41
32
30
27
_,
tal X
34
27
21
18
22
25
14
14
18
9
4
tal X
7
tal X
39
25
31
13

6	Engstrand, Gunnar	243	7	223	3	466	10
7	Chen, Lucas	222	2	225	5	447	7
	Freestyle L	imited R	ecurve	(FSLR)			
#	Archer	Score	Xs	Score	Xs	Total	Total X
1	Boone, Zayden	297	32	299	28	596	60
2	Sheth, Dhruv	280	14	276	10	556	24
3	Giriraj, Vishal	270	19	283	23	553	42
4	Marava, Virat Vihari	257	11	253	5	510	16
5	Bharadwaj, Prahlad	232	6	201	2	433	8
6	Honea, Zack	213	0	208	5	421	5
7	Gomez, Liam [INC]	262	11	0	0	262	11
44		enesis (C	V -	Total	Tabaly
#	Archer	Score	Xs	Score	Xs	Total	Total X
2	Davis, Liam	251 250	12 7	267 243	9	518 493	21
3	Pakhare, Adhrit	210	1	185	1	395	10 2
4	Torres, Liam	163	2	191	0	354	2
4	Thanigachalam, Suvan		nale (8		U	334	2
		reestyle		-II <i>)</i>			
#	Archer	Score	Xs	Score	Xs	Total	Total X
1		300	57	300	56	600	113
2	Ross, Gianna Berger, Riley	300	55	300	55	600	110
3	Coffey, Grace	292	37	300	46	592	83
4	Shaik, Alia Aafreen	289	26	296	39	585	65
5	Hyden, Evelyn	287	34	297	31	584	65
6	Patel, Ayanna	281	23	289	28	570	51
7	Bose, Ittiyaa	280	23	278	20	558	43
8	Malkan, Aanya	283	21	270	10	553	31
	Bowhun	ter Frees	tyle (BF	HFS)			
#	Archer	Score	Xs	Score	Xs	Total	Total X
1	Miller, Guinavyre	300	51	300	57	600	108
2	De la Garza, Arabella	300	51	299	40	599	91
3	Ko, Ruilin	293	36	295	33	588	69
4	Rodriguez, Jillian	294	28	291	30	585	58
5	Britten, Ella	295	28	290	23	585	51
6	Bostick, Vanessa	278	13	274	14	552	27
7	Warden, Daisy	272	19	270	17	542	36
8	Butt, Maliha	269	17	266	6	535	23
9	Gutierrez, Peyton	262	12	262	12	524	24
#	Archer	Sarebow Score	(DD) Xs	Score	Xs	Total	Total X
# 1		251	8	256	12	507	20
-	Gamblin, Ellie	ow Recur			14	307	20
#	Archer	Score	Xs (DDF	Score	Xs	Total	Total X
1		264	9	269	17	533	26
2	Gros, Adda Alvarez, Makaela	263	13	260	12	523	25
3	White, Amelia	255	6	243	4	498	10
	wille, Amelia	233	<u> </u>	273	т	750	10

_		105		100	2	207	_
4	Rahman, Nisha	195	3	192	2	387	5
5	Adapa, Vonshika	185	3	182	2	367	5
6	Lane, Lucy	196	8	142	0	338	8
7	Herrington, Brystol	130	1	153	2	283	3
	Freestyle L			` ´			
#	Archer	Score	Xs	Score	Xs	Total	Total X
1	Gangaraj, Mridhula	295	33	289	34	584	67
2	Sankuratri, Akshara	288	15	295	20	583	35
3	Phillips, Ella	286	19	288	32	574	51
4	Yadagiri, Aditi	275	11	284	24	559	35
		ienesis <i>(</i>	GEN)				
#	Archer	Score	Xs	Score	Xs	Total	Total X
1	Schoppe, Lila	236	8	250	9	486	17
2	Keating, Eliana	224	7	212	4	436	11
3	Davis, Jaliyah	150	1	187	7	337	8
4	Hegde, Ayana	136	0	177	0	313	0
		Youth M	1ale (12	2-14)			
	Freestyle (FS) Cha	mpionsh	ip Flight			
#	Archer	Score	Xs	Score	Xs	Total	Total X
1	Scott, Case	300	56	300	59	600	115
2	Goehring, Connor	300	54	300	53	600	107
3	Michels, Colten	296	42	300	45	596	87
4	Manzanares, Joshua	297	40	298	43	595	83
5	Travelstead, Mason	296	40	296	33	592	73
6	Lands, Jethro	293	43	298	37	591	80
7	Richards, Cooper	296	33	293	27	589	60
8	Herrington, Josiah	296	31	293	25	589	56
	Frees	style (FS)) Flight 1	•			
#	Archer	Score	Xs	Score	Xs	Total	Total X
1	Bakka, Deep	291	28	296	25	587	53
2	Ellis, Matthan	288	38	293	38	581	76
3	Hartman, Logan	274	19	289	23	563	42
4	Shariff, Musab	280	10	273	19	553	29
5	Nichol, Maverick	265	16	249	8	514	24
6	Panagala, Yujeeth	221	5	246	10	467	15
7	Goff, Jacob	255	13	200	8	455	21
8	Green, Elijah	248	7	204	8	452	15
	Bowhunter Frees	tyle (BHF	S) Cham	pionship F	light		
#	Archer	Score	Xs	Score	Xs	Total	Total X
1	Wade, Gunner	295	42	294	33	589	75
2	Blom, Nico	292	35	295	38	587	73
3	Boerner, Colton	289	28	293	23	582	51
4	Pawlik, Everett	292	32	287	25	579	57
5	Pinkerton, Kolton	285	25	288	24	573	49
6	Haas, Daniel	279	24	287	28	566	52
7	Thomas, John	270	17	295	27	565	44
8	McBride, Ezra	272	17	292	24	564	41
-		-					

9		287	24	275	19	562	43
10	Herrejon, Greyson	283	16	273	22	560	38
10	Alvarez, Tristan Bowhunter F				22	300	36
#		_	(BHFS) Xs	Flight 1 Score	Va	Total	Total X
	Archer	Score			Xs 17	Total 547	35
1	Schubert, Carson	279 262	18	268			
2	Morris, Easton		10	273	12	535	22
3	McEwen, Quinn	260	12	252	10	512	22
4	McCloskey, Kayden	242	9	248	5	490	14
5	Jack, Ethan	226		232	5	458	12 5
6	Davis, Arley	214	4	201	1	415	
7	Harding, Camden	192 182	3	198	1	390	4
8 9	Martin, Luc		2	185 174	0	367 326	4
	Sherrill, Harrison	152 161	2				
10	Moeller, Connor			161	2	322	4
		Barebow	` ′	Coore	Va	Total	Total V
#	Archer	Score	Xs	Score	Xs	Total 393	Total X
1	Barrett, Kleat	201	3	192	3		6
2	Lin, Justin	86	_	78	0	164	0
		ow Recu	•		V-	Total	Total V
#	Archer	Score	Xs	Score	Xs	Total	Total X
1	Gilliland, Chase	190	1	187	1	377	2
2	James, Henry	146	0	159	2	305	2
3	Knee, Quentin	70	2	66	0	136	2
#	Freestyle I Archer			,	Vo	Total	Total V
1		Score 282	Xs 22	Score 287	Xs 23	Total 569	Total X 45
2	Xie, Micah	269	10	282	20	551	30
	Pinto, Alain		male (1		20	221	30
		reestyle		Z-14)			
#	Archer	Score	•	Score	Xs	Total	Total V
1		300	40	298	37	598	Total X
2	Myers, Taylin	299	43	298	43	597	86
3	Schleifer, Addison	299	43	297	35	596	78
4	Schleifer, Elise	286	26	295	34	581	60
5	Thurston, Lauren	285	19	276	18	561	37
6	Beasley, Makayla	279	16	267	10	546	26
7	Giriraj, Vaishnavi	257	11	264	15	521	26
,	Burden, Darci	iter Frees			13	321	20
#	Archer	Score	Xs	Score	Xs	Total	Total X
1		297	34	298	32	595	66
2	Ortiz, Alana	288	26	298	26	580	52
3	Arendt, Emery	288	28	292	22	579	50
4	Thomas, Isabel	282	20	286	26	568	46
5	Reyes, Natalia	276	19	276	20	552	39
6	Lowe, Ava	273	16	270	13	545	29
7	Dietz, Elsie	240	6	258	14	498	29
8	Gressley, Norah					498	
	Aravalli, Siri	245	11	243	10	400	21

9		243	9	232	7	475	16
10	Huddleston, Bailey	243	4	210	2	475	6
11	Nikkel, Ava	215	2	205	8	420	10
12	Green, Leena	185	6	190	2	375	8
13	Black, Peyton	252	10	0	0	252	10
15	Goyal, Chahek	arebow		U	U	232	10
#	Archer	Score	(DD) Xs	Score	Xs	Total	Total X
1		252	11	240	6	492	17
2	Choi, Seoyeon	177	0	169	2	346	2
3	Patel, Suhani	155	1	170	0	325	1
4	Goolsby, Elyssa	117	1	101	0	218	1
-	Kortz, Serenity Bareho	ow Recui			J	210	*
#	Archer	Score	Xs	Score	Xs	Total	Total X
1	Butt, Ayana	261	10	265	12	526	22
2	Copeland, Chloe	200	1	194	2	394	3
3	Raja, Rishitaa	202	5	188	4	390	9
4	Sladaritz, Isabel	180	2	207	1	387	3
5	Freeman, Ella	154	0	119	1	273	1
6	Lin, Jodie	134	2	111	1	245	3
	Freestyle L		ecurve (
#	Archer	Score	Xs	Score	Xs	Total	Total X
1	Hwang, Sarah	292	22	289	21	581	43
2	Sankuratri, Dhriti Shree	290	26	289	22	579	48
3	Dodson, Madeleine	287	22	278	19	565	41
4	Youmans, Alexandra	274	15	284	18	558	33
5	Sanjana, Jia	281	17	270	18	551	35
6	Dumitrascu, Sofie	274	10	270	15	544	25
7	Sagi, Anvitha	263	9	271	16	534	25
8	Kiew, Alexis	261	12	248	5	509	17
9	Antonio, Anna	250	7	254	7	504	14
10	Takagi, Mika	248	8	249	11	497	19
11	Gregie, Ann	227	3	227	6	454	9
12	Butt, Rania	215	3	200	0	415	3
13	Mehrotra, Ovi	198	4	193	4	391	8
14	Mehrotra, Ira	183	2	208	4	391	6
15	Walthers, Regina	183	5	202	6	385	11
		ung Adu		(15-17)			
***		reestyle	` ′	6	37		T-1-1-1-7
#	Archer	Score	Xs	Score	Xs	Total	Total X
1	Harkey, Levi	300	57	300	54	600	111
2	Ware, Cole	300	56	300	53	600	109
3	Algueseva, Dax	300	56	299	56	599	112
4	Edwards, Tristan	300	53 45	298	38	598 508	91
4	Xie, Andrew	299	45	299	46	598 504	91
6	Shackelford, Adam	296	40	298	48	594 502	88
7	Mallem, Sahith Reddy	294	28	298	36	592 590	64
8	LaGow, Kaden	290	35	299	37	589	72

9	McDonald, Jackson	296	26	293	33	589	59
10	Maloy, Aiden	299	47	286	23	585	70
11	Hamby, Cole	293	30	292	32	585	62
12	Davis, Maximus	276	29	282	26	558	55
13	Sharma, Nirek	226	4	247	10	473	14
14	Dow, Tate [INC]	298	31	0	0	298	31
		ter Frees			J	230	01
#	Archer	Score	Xs	Score	Xs	Total	Total X
1	Weittenhiller, Asher	300	41	300	49	600	90
2	Poindexter, Kelton	300	47	299	54	599	101
3	Bonner, Joel	298	34	300	44	598	78
4	Clarke, Will	295	30	297	34	592	64
5	Massie, Jack	296	37	292	48	588	85
6	Smith, W Ryan	294	20	291	26	585	46
7	Buck, Riley	289	30	289	30	578	60
8	Spinhirne, Ethan	280	18	289	28	569	46
9	Nelson, Trustin	286	30	278	21	564	51
10	Rohde, Parker	265	12	266	14	531	26
11	Head, Bobby	250	13	268	17	518	30
12	Cazarian, Frankie	220	6	254	6	474	12
13	Neu, Eli	220	3	203	4	423	7
14	Davis, Jerron	200	8	176	6	376	14
15	Allison, James	121	1	149	1	270	2
	E	Barebow	(BB)				
#	Archer	Score	Xs	Score	Xs	Total	Total X
1	Olsen, Emmett	258	12	266	14	524	26
2	Parker, Drew	253	7	247	6	500	13
3	Wigginton, Cooper	226	7	211	4	437	11
4	Martin, Sidney	200	3	199	2	399	5
		ow Recui		?)			
#	Archer	Score	Xs	Score	Xs	Total	Total X
1	Kole, TJ	242	8	256	11	498	19
2	Powell, Nicolas	230	8	256	9	486	17
3	Evans, Brayden	240	8	243	7	483	15
4	Martin, Ty	171	1	182	4	353	5
5	Wright, Drew	172	0	150	0	322	0
6	Hardin, Jackson	104	2	88	2	192	4
				(FCID)			
	Freestyle I			•	3.6		
#	Freestyle I Archer	Score	Xs	Score	Xs	Total	Total X
1	Archer Satewar, Shailesh	Score 278	Xs 19	Score 287	23	565	42
1 2	Archer Satewar, Shailesh Gadot, Alexandre	Score 278 266	Xs 19 15	Score 287 281	23 18	565 547	42 33
1 2 3	Archer Satewar, Shailesh Gadot, Alexandre Gangu, Sai	278 266 271	19 15 13	287 281 270	23 18 13	565 547 541	42 33 26
1 2	Archer Satewar, Shailesh Gadot, Alexandre	Score 278 266	Xs 19 15	Score 287 281	23 18	565 547	42 33

	You	ung Adult	Female	(15-17)			
	F	reestyle	(FS)				
#	Archer	Score	Xs	Score	Xs	Total	Total X
1	Lands, Alvery	300	43	300	42	600	85
2	Mott, Lexi	299	31	299	38	598	69
3	Farquhar, Elliana	299	50	298	46	597	96
4	Britten, Shelby	300	44	295	39	595	83
5	Winckler, Kendal	293	26	294	19	587	45
6	McBride, Emma	282	18	293	28	575	46
7	Vij, Rhea	271	21	283	13	554	34
8	McGuire, Nevaeh	264	10	277	16	541	26
9	Woodward, Ailey	241	17	248	15	489	32
#		ter Frees Score	Xs Xs		Vo	Total	Total V
# 1	Archer	299	46	Score 298	Xs 43	597	Total X 89
2	Dillon, Lilly	299	39	298	34	597	73
3	Ellensohn, Keelie	294	24	295	33	589	57
4	McCallum, Aspen	295	37	292	30	587	67
5	Kimbrough, Janie	290	19	284	25	574	44
6	Sheehan, Elsie	281	16	289	21	570	37
7	Lowe, Hollynd Bruntz, Kaylee	277	19	283	19	560	38
8	Barker, Alexis	275	12	278	14	553	26
9	Fehring, Katie	262	9	272	9	534	18
10	Reed, Marissa	255	9	253	6	508	15
11	Hamlin, Grace	246	9	252	7	498	16
12	Perez, Acacia	188	2	203	2	391	4
13	Williamson, Liath	219	7	155	1	374	8
		Barebow	(BB)				
#	Archer	Score	Xs	Score	Xs	Total	Total X
1	Beesley, Dakota	194	1	199	2	393	3
2	Ambekar, Ava	189	1	203	5	392	6
3	Buck, Kinsey	179	0	174	0	353	0
4	Teague, Emily	168	3	149	0	317	3
5	Athota, Naina	143	5	155	5	298	10
		ow Recu	•				
#	Archer	Score	Xs	Score	Xs	Total	Total X
1	McHalffey, Lillian	178	3	195	6	373	9
2	Chaudhari, Shourya	175	2	189	2	364	4
3	Chen, Ebony	150	1	162	4	312	5
4	Barden, Kaley	164	3	131	0	295	3
5	Kim, Rylin	149	0	140	1	289	1
6	Henning, Emily	138	4	121 107	1	259	2 5
7	Duggan, Sandra	151				258	5
#	Freestyle Limited Red Archer	Score	Xs Xs	ampionsh Score	ip riigiit Xs	Total	Total X
1		296	36	293	26	589	62
2	Yi, Madelyn	277	11	293	20	558	31
	Gonzalez, Ava	2//	11	201	20	336	21

3	Schmiel, Ruthie	274	12	278	11	552	23
4	Schwab, Calista	269	10	276	16	545	26
5	Leem, Sanna	261	11	279	10	540	21
6	Ma, Angela	255	11	282	29	537	40
7	Yeh, Amelia	255	11	274	22	529	33
8	Arya, Nivriti	258	9	259	5	517	14
	Freestyle Limit	ed Recur	ve (FSLI	R) Flight	1		
#	Archer	Score	Xs	Score	Xs	Total	Total X
1	Kawasaki, Mayumi	238	7	244	9	482	16
2	Boone, Kenya	228	5	241	7	469	12
3	Chuang, Yen	236	6	221	5	457	11
4	Jackson, Marisol	211	1	226	6	437	7
5	Battula, Anjali	217	4	212	2	429	6
6	Baker, Aubree	179	2	215	4	394	6
7	Bollepalli, Raaga	203	3	175	3	378	6
8	Lindsey, Irena	102	0	182	2	284	2
		Adult Pro	Male (1	8-49)			
	F	reestyle	(FS)				
#	Archer	Score	Xs	Score	Xs	Total	Total X
1	Balderrama, Jeremy	300	60	300	57	600	117
2	Deaton, Bridger	300	58	300	58	600	116
3	Ellensohn, Chris	300	57	300	58	600	115
	Elicisonii, eliis	Adult M	ale (18	-49)			
	Freestyle (/	-S) Cha	mpionshi	p Flight			
#	Freestyle () Archer	-S) Cha Score	mpionshi Xs	p Flight Score	Xs	Total	Total X
#	Archer		•		Xs 60	Total 600	Total X
	Archer Dorcas, Wyatt	Score	Xs	Score			
1	Archer Dorcas, Wyatt Jackson, Nathan	Score 300	Xs 60	Score 300	60	600	120
1 2	Archer Dorcas, Wyatt Jackson, Nathan Winckler, Jason	Score 300 300	Xs 60 57 58	300 300 300 300	60 58 54	600 600	120 115 112
1 2 3 4	Archer Dorcas, Wyatt Jackson, Nathan Winckler, Jason Thomas, Ryan	300 300 300 300 300	Xs 60 57 58 55	Score 300 300 300 300	60 58 54 50	600 600 600	120 115 112 105
1 2 3	Archer Dorcas, Wyatt Jackson, Nathan Winckler, Jason Thomas, Ryan Hamilton, Logan	300 300 300 300 300 299	Xs 60 57 58 55 59	300 300 300 300 300 300	60 58 54 50 59	600 600 600 600 599	120 115 112 105 118
1 2 3 4 5 6	Archer Dorcas, Wyatt Jackson, Nathan Winckler, Jason Thomas, Ryan Hamilton, Logan Parrish, Justin	300 300 300 300 300 299 300	Xs 60 57 58 55 59 48	Score 300 300 300 300 300 299	60 58 54 50 59 48	600 600 600 600 599 599	120 115 112 105 118 96
1 2 3 4 5 6 7	Archer Dorcas, Wyatt Jackson, Nathan Winckler, Jason Thomas, Ryan Hamilton, Logan Parrish, Justin Schleifer, Jerrid	300 300 300 300 300 299 300 299	Xs 60 57 58 55 59 48 40	Score 300 300 300 300 300 299 299	60 58 54 50 59 48 45	600 600 600 599 599 598	120 115 112 105 118 96 85
1 2 3 4 5 6 7 8	Archer Dorcas, Wyatt Jackson, Nathan Winckler, Jason Thomas, Ryan Hamilton, Logan Parrish, Justin Schleifer, Jerrid Wrinkle, Logan	300 300 300 300 300 299 300 299 298	Xs 60 57 58 55 59 48 40 38	Score 300 300 300 300 300 299 299 300	60 58 54 50 59 48 45	600 600 600 599 599 598	120 115 112 105 118 96 85 78
1 2 3 4 5 6 7	Archer Dorcas, Wyatt Jackson, Nathan Winckler, Jason Thomas, Ryan Hamilton, Logan Parrish, Justin Schleifer, Jerrid Wrinkle, Logan Wooldridge, Zachary	300 300 300 300 300 299 300 299 298 298	Xs 60 57 58 55 59 48 40 38 45	300 300 300 300 300 300 299 299 300 299	60 58 54 50 59 48 45	600 600 600 599 599 598	120 115 112 105 118 96 85
1 2 3 4 5 6 7 8 9	Archer Dorcas, Wyatt Jackson, Nathan Winckler, Jason Thomas, Ryan Hamilton, Logan Parrish, Justin Schleifer, Jerrid Wrinkle, Logan Wooldridge, Zachary Freest	300 300 300 300 300 299 300 299 298 298 yle (FS)	Xs 60 57 58 55 59 48 40 38 45 Flight	Score 300 300 300 300 300 299 299 300 299	60 58 54 50 59 48 45 40	600 600 600 599 599 598 598 597	120 115 112 105 118 96 85 78 94
1 2 3 4 5 6 7 8 9	Archer Dorcas, Wyatt Jackson, Nathan Winckler, Jason Thomas, Ryan Hamilton, Logan Parrish, Justin Schleifer, Jerrid Wrinkle, Logan Wooldridge, Zachary Freest	300 300 300 300 300 299 300 299 298 298 298 yle (FS) Score	Xs 60 57 58 55 59 48 40 38 45 Flight	Score 300 300 300 300 300 299 299 300 299 1 Score	60 58 54 50 59 48 45 40 49	600 600 600 599 599 598 598 597	120 115 112 105 118 96 85 78 94
1 2 3 4 5 6 7 8 9	Archer Dorcas, Wyatt Jackson, Nathan Winckler, Jason Thomas, Ryan Hamilton, Logan Parrish, Justin Schleifer, Jerrid Wrinkle, Logan Wooldridge, Zachary Freest Archer Clark, Christopher	300 300 300 300 300 299 300 299 298 298 298 yle (<i>FS</i>) Score 300	Xs 60 57 58 55 59 48 40 38 45 Flight Xs 39	Score 300 300 300 300 300 299 299 300 299 1 Score 297	60 58 54 50 59 48 45 40 49	600 600 600 599 599 598 598 597 Total	120 115 112 105 118 96 85 78 94 Total X 81
1 2 3 4 5 6 7 8 9	Archer Dorcas, Wyatt Jackson, Nathan Winckler, Jason Thomas, Ryan Hamilton, Logan Parrish, Justin Schleifer, Jerrid Wrinkle, Logan Wooldridge, Zachary Freest Archer Clark, Christopher Wallace, Timothy	300 300 300 300 300 299 300 299 298 298 298 yle (FS) Score 300 300	Xs 60 57 58 55 59 48 40 38 45 Flight Xs 39	300 300 300 300 300 299 299 300 299 1 Score 297	60 58 54 50 59 48 45 40 49 Xs 42 57	600 600 600 599 599 598 598 597 Total 597 595	120 115 112 105 118 96 85 78 94 Total X 81 113
1 2 3 4 5 6 7 8 9	Archer Dorcas, Wyatt Jackson, Nathan Winckler, Jason Thomas, Ryan Hamilton, Logan Parrish, Justin Schleifer, Jerrid Wrinkle, Logan Wooldridge, Zachary Freest Archer Clark, Christopher Wallace, Timothy Michels, Jeremy	300 300 300 300 300 299 300 299 298 298 298 yle (FS) Score 300 300 300	Xs 60 57 58 55 59 48 40 38 45 Flight Xs 39 56 42	300 300 300 300 300 300 299 299 300 299 1 Score 297 295 291	60 58 54 50 59 48 45 40 49 Xs 42 57 40	600 600 600 599 599 598 598 597 Total 597 595 591	120 115 112 105 118 96 85 78 94 Total X 81 113 82
1 2 3 4 5 6 7 8 9 # 1 2 3 4	Archer Dorcas, Wyatt Jackson, Nathan Winckler, Jason Thomas, Ryan Hamilton, Logan Parrish, Justin Schleifer, Jerrid Wrinkle, Logan Wooldridge, Zachary Freest Archer Clark, Christopher Wallace, Timothy Michels, Jeremy Bowers, Todd	300 300 300 300 300 299 300 299 298 298 298 298 300 300 300 300 300	Xs 60 57 58 55 59 48 40 38 45 Flight Xs 39 56 42 30	300 300 300 300 300 299 299 300 299 1 Score 297 295 291	60 58 54 50 59 48 45 40 49 Xs 42 57 40 31	600 600 600 599 599 598 598 597 Total 597 595 591	120 115 112 105 118 96 85 78 94 Total X 81 113 82 61
1 2 3 4 5 6 7 8 9 # 1 2 3 4 5	Archer Dorcas, Wyatt Jackson, Nathan Winckler, Jason Thomas, Ryan Hamilton, Logan Parrish, Justin Schleifer, Jerrid Wrinkle, Logan Wooldridge, Zachary Freest Archer Clark, Christopher Wallace, Timothy Michels, Jeremy Bowers, Todd Whiddon, Jason	300 300 300 300 300 299 300 299 298 298 298 298 300 300 300 300 300 294 291	Xs 60 57 58 55 59 48 40 38 45 <i>Flight</i> Xs 39 56 42 30 36	Score 300 300 300 300 300 299 299 300 299 1 Score 297 295 291 294 295	60 58 54 50 59 48 45 40 49 Xs 42 57 40 31 37	600 600 600 599 599 598 598 597 Total 597 595 591 588 586	120 115 112 105 118 96 85 78 94 Total X 81 113 82 61 73
1 2 3 4 5 6 7 8 9 # 1 2 3 4 5 6	Archer Dorcas, Wyatt Jackson, Nathan Winckler, Jason Thomas, Ryan Hamilton, Logan Parrish, Justin Schleifer, Jerrid Wrinkle, Logan Wooldridge, Zachary Freest Archer Clark, Christopher Wallace, Timothy Michels, Jeremy Bowers, Todd Whiddon, Jason Thompson, Aaron	300 300 300 300 300 299 300 299 298 298 298 298 300 300 300 300 294 291 292	Xs 60 57 58 55 59 48 40 38 45 Flight Xs 39 56 42 30 36 29	Score 300 300 300 300 300 299 299 300 299 1 Score 297 295 291 294 295 292	60 58 54 50 59 48 45 40 49 Xs 42 57 40 31 37 40	600 600 600 599 599 598 598 597 Total 597 595 591 588 586	120 115 112 105 118 96 85 78 94 Total X 81 113 82 61 73 69
1 2 3 4 5 6 7 8 9 # 1 2 3 4 5 6 7	Archer Dorcas, Wyatt Jackson, Nathan Winckler, Jason Thomas, Ryan Hamilton, Logan Parrish, Justin Schleifer, Jerrid Wrinkle, Logan Wooldridge, Zachary Freest Archer Clark, Christopher Wallace, Timothy Michels, Jeremy Bowers, Todd Whiddon, Jason Thompson, Aaron McCune, Christopher	300 300 300 300 300 299 300 299 298 298 298 yle (FS) Score 300 300 294 291 292 277	Xs 60 57 58 55 59 48 40 38 45 Flight Xs 39 56 42 30 36 29 19	Score 300 300 300 300 300 299 299 300 299 1 Score 297 295 291 294 295 292 285	60 58 54 50 59 48 45 40 49 Xs 42 57 40 31 37 40 28	600 600 600 599 599 598 598 597 Total 597 595 591 588 586 584	120 115 112 105 118 96 85 78 94 Total X 81 113 82 61 73 69 47
1 2 3 4 5 6 7 8 9 # 1 2 3 4 5 6	Archer Dorcas, Wyatt Jackson, Nathan Winckler, Jason Thomas, Ryan Hamilton, Logan Parrish, Justin Schleifer, Jerrid Wrinkle, Logan Wooldridge, Zachary Freest Archer Clark, Christopher Wallace, Timothy Michels, Jeremy Bowers, Todd Whiddon, Jason Thompson, Aaron McCune, Christopher Thornton, Dalton	300 300 300 300 300 299 300 298 298 298 298 300 300 300 300 294 291 292 277 262	Xs 60 57 58 55 59 48 40 38 45 Flight Xs 39 56 42 30 36 29 19 14	300 300 300 300 300 299 299 300 299 1 Score 297 295 291 294 295 292 285 238	60 58 54 50 59 48 45 40 49 Xs 42 57 40 31 37 40	600 600 600 599 599 598 598 597 Total 597 595 591 588 586	120 115 112 105 118 96 85 78 94 Total X 81 113 82 61 73 69
1 2 3 4 5 6 7 8 9 # 1 2 3 4 5 6 7 8	Archer Dorcas, Wyatt Jackson, Nathan Winckler, Jason Thomas, Ryan Hamilton, Logan Parrish, Justin Schleifer, Jerrid Wrinkle, Logan Wooldridge, Zachary Freest Archer Clark, Christopher Wallace, Timothy Michels, Jeremy Bowers, Todd Whiddon, Jason Thompson, Aaron McCune, Christopher Thornton, Dalton Freest	300 300 300 300 300 299 300 299 298 298 298 yle (FS) Score 300 300 294 291 292 277 262 tyle Limit	Xs 60 57 58 55 59 48 40 38 45 Flight Xs 39 56 42 30 36 29 19 14 sed (FSL)	Score 300 300 300 300 300 299 299 300 299 1 Score 297 295 291 294 295 292 285 238	60 58 54 50 59 48 45 40 49 Xs 42 57 40 31 37 40 28 15	600 600 600 599 599 598 598 597 Total 597 595 591 588 586 584 562 500	120 115 112 105 118 96 85 78 94 Total X 81 113 82 61 73 69 47 29
1 2 3 4 5 6 7 8 9 # 1 2 3 4 5 6 7	Archer Dorcas, Wyatt Jackson, Nathan Winckler, Jason Thomas, Ryan Hamilton, Logan Parrish, Justin Schleifer, Jerrid Wrinkle, Logan Wooldridge, Zachary Freest Archer Clark, Christopher Wallace, Timothy Michels, Jeremy Bowers, Todd Whiddon, Jason Thompson, Aaron McCune, Christopher Thornton, Dalton	300 300 300 300 300 299 300 298 298 298 298 300 300 300 300 294 291 292 277 262	Xs 60 57 58 55 59 48 40 38 45 Flight Xs 39 56 42 30 36 29 19 14	300 300 300 300 300 299 299 300 299 1 Score 297 295 291 294 295 292 285 238	60 58 54 50 59 48 45 40 49 Xs 42 57 40 31 37 40 28	600 600 600 599 599 598 598 597 Total 597 595 591 588 586 584	120 115 112 105 118 96 85 78 94 Total X 81 113 82 61 73 69 47

Bowhunter Freestyle (BHFS)							
#	Archer	Score	Xs	Score	Xs	Total	Total X
1	Veliz, Miguel	300	57	300	58	600	115
2	Foster, Bradley	300	53	300	50	600	103
3	Sanders, Evan	300	52	299	50	599	102
4	Chen, Dennis	298	38	299	42	597	80
5	Capel, Ben	295	32	298	45	593	77
6	Davis, Garrett	298	42	293	34	591	76
7	Bowling, Mike	292	29	294	26	586	55
8	McBride, Jim	289	31	296	37	585	68
9	Idleman, Russell	284	22	280	21	564	43
10	Davis, Terry	257	7	283	26	540	33
11	Rivera, Jason	252	8	258	6	510	14
12	Vician, Aiden	229	6	239	9	468	15
13	Cato, Craig [INC]	298	40	0	0	298	40
14	Proffitt, Chad [INC]	295	41	0	0	295	41
	В	arebow	(BB)				
#	Archer	Score	Xs	Score	Xs	Total	Total X
1	Wall, Roper	288	21	289	19	577	40
2	Browning, Derek	285	22	284	20	569	42
3	Witt, Spencer	227	6	227	5	454	11
		ow Recu	rve (BBR	2)			
#	Archer	Score	Xs	Score	Xs	Total	Total X
1	McBride, Cheyenne	272	20	271	16	543	36
2	Morse, Darren	274	12	269	11	543	23
3	Barden, Chris	264	16	272	10	536	26
4	Hall, Richard	260	16	263	11	523	27
5	Cashuric, Joe	252	5	251	4	503	9
6	Robinson, Joshua	250	10	248	4	498	14
7	Rojas, Jason	245	13	247	7	492	20
8	Knee, Patrick	241	6	226	4	467	10
9	Lama, Adrian	244	5	219	3	463	8
10	Prosser, Cajun	210	4	229	7	439	11
11	Santos, Frank	210	2	198	3	408	5
12	Copeland, Bryan	161	4	165	4	326	8
13	Wittlake, Barak	157	1	146	1	303	2
14	Rhodes, Jessie [INC]	244	9	0	0	244	9
		ditional	` ′				
#	Archer	Score	Xs	Score	Xs	Total	Total X
1	Montgomery, Clifton	269	13	273	10	542	23
2	Wyatt, Taylor	234	9	236	3	470	12
3	Day, Hugh	181	3	167	1	348	4
		ongbow	(LB)				T 1 137
#	Archer	Score	Xs	Score	Xs	Total	Total X
1	Riggle, David	230	2	213	4	443	6

Freestyle Limited Recurve (FSLR)							
#	Archer	Score	Xs	Score	Xs	Total	Total X
1	Oblander, Dylan	282	18	288	28	570	46
2	Jordan, Finis	278	14	261	15	539	29
3	McCullough, Timothy	264	18	266	12	530	30
4	Pinto, Alton	263	13	260	9	523	22
5	White, Danny	254	12	254	11	508	23
6	Creason, Cody	244	4	257	13	501	17
7	Witt, Alexander	220	6	234	7	454	13
8	Bonnett, William	213	2	236	5	449	7
		lult Pro I	emale	(18-49)			
		reestyle	•				
#	Archer	Score	Xs	Score	Xs	Total	Total X
1	Hamm, Mary	300	59	300	56	600	115
2	Eberts, Courtney	300	57	300	54	600	111
3	Brooks, Rendyn	299	57	300	58	599	115
		Adult Fe		8-49)			
44		reestyle	` ′	C	V -	T-4-1	T-t-LV
#	Archer	Score	Xs	Score	Xs	Total	Total X
1	Paiz, Sofía	300	56	300	57	600	113
2	Krahe, Carson	300	49	300	58	600	107
3	Elliott, Chaney	300	53	300	52	600	105
4 5	Wood, Madison	300	46	300	52 51	600	98 104
6	Proffitt, Nadjia	300 300	53 55	299 297	49	599 597	104
7	Brady, Loghan	298	31	297	26	593	57
8	Tennant, Melissa	290	24	293	46	593	70
8	Bowling, Nora	ter Frees			40	390	70
#	Archer	Score	Xs	Score	Xs	Total	Total X
1		298	48	298	41	596	89
2	Waters, Karen	298	41	295	36	593	77
3	Zimmerer, Eileen House, Marcey	296	42	295	29	591	71
4	Cook, Keri	293	25	295	34	588	59
5	Dyksterhouse, Hannah	290	20	289	24	579	44
6	Berg, Emily	284	23	280	20	564	43
7	Jorgenson, Marina Grace	280	20	277	20	557	40
8	Santos, Elena	269	12	257	13	526	25
9	Idleman, Brittany	254	11	242	11	496	22
	Barebo	ow Recui	r ve (BBF	?)			
#	Archer	Score	Xs	Score	Xs	Total	Total X
1	Czako, Johana	285	19	275	20	560	39
2	Jones, Julie	276	20	269	10	545	30
3	Link, Kristy	248	6	245	8	493	14
4	Honea, Keri	222	5	201	3	423	8
5	Kongara, Archana	194	2	214	3	408	5
6	Fierbaugh, Cate	204	3	198	4	402	7
7	Parker, Jamie	191	3	208	3	399	6

	Tra	ditional	(TRAD)						
#	Archer	Score	Xs	Score	Xs	Total	Total X		
1	Odinokova, Anna	232	5	241	8	473	13		
2	Gilliland, Jessica	225	6	215	3	440	9		
3	Knee, Ashleigh	123	1	106	0	229	1		
	· · · · · · · · · · · · · · · · · · ·	ongbow	(LB)						
#	Archer	Score	Xs	Score	Xs	Total	Total X		
1	Hale, Belinda	238	9	233	10	471	19		
Freestyle Limited Recurve (FSLR)									
#	Archer	Score	Xs	Score	Xs	Total	Total X		
1	Williams, Kathryn	268	15	271	10	539	25		
2	Diaz, Haydee	258	13	271	12	529	25		
3	Leem, Hannah	265	11	264	14	529	25		
4	Robinson, Nora	231	8	233	2	464	10		
		Senior Pro	Male (50-59)					
	F	reestyle	(FS)						
#	Archer	Score	Xs	Score	Xs	Total	Total X		
1	Braden, Michael	300	58	300	58	600	116		
		Senior I	Male (50	-59)					
	F	reestyle	(FS)						
#	Archer	Score	Xs	Score	Xs	Total	Total X		
1	Carter, Josh	300	52	300	55	600	107		
2	Jones, Steve	300	54	300	52	600	106		
3	Barrientos, Hugo	300	54	299	53	599	107		
4	Petters, Henery	300	49	299	52	599	101		
5	Krueger, Kevin	300	52	298	56	598	108		
6	Bonds, Kirk	299	49	299	53	598	102		
7	Holguin, Edward	299	52	299	43	598	95		
8	Wrinkle, Jason	298	40	297	40	595	80		
9	Villareal, Chris	299	37	296	35	595	72		
10	Mott, Jeff	297	36	293	22	590	58		
	Frees	tyle Limi	ted (FSL)					
#	Archer	Score	Xs	Score	Xs	Total	Total X		
1	Haynes, Jeffrey	263	20	273	16	536	36		
2	Beasley, Sam	219	6	202	4	421	10		
		ter Frees	•						
#	Archer	Score	Xs	Score	Xs	Total	Total X		
1	Deal, Eli	300	44	300	49	600	93		
2	Greene, David	298	48	300	52	598	100		
3	Treadway, Joe	300	48	298	38	598	86		
4	Gilliland, Jason	298	45	298	35	596	80		
5	Fehring, Chris	297	39	298	41	595	80		
6	Smith, Bill	296	38	298	38	594	76		
7	Tice, Troy	269	18	275	15	544	33		
		Barebow	(BB)						
#	Archer	Score	Xs	Score	Xs	Total	Total X		
1	Gregory, Brad	263	14	265	12	528	26		
2	Parker, Dan	260	13	250	8	510	21		

Barebow Recurve (BBR)									
#	Archer	Score	Xs	Score	Xs	Total	Total X		
1	Stonebraker, Rick	264	16	270	14	534	30		
Traditional (TRAD)									
#	Archer	Score	Xs	Score	Xs	Total	Total X		
1	Schubert, Bob	227	1	244	7	471	8		
2	James, Brian	176	1	202	3	378	4		
3	Walpole, Trey	152	3	160	5	312	8		
	Freestyle Limited Recurve (FSLR)								
#	Archer	Score	Xs	Score	Xs	Total	Total X		
1	Gelb, Lev	293	29	281	28	574	57		
2	lai, Yang [INC]	270	12	0	0	270	12		
		Senior Fe		0-59)					
		reestyle	• •						
#	Archer	Score	Xs	Score	Xs	Total	Total X		
1	Gilbert, Theresa	287	35	288	43	575	78		
		ter Frees							
#	Archer	Score	Xs	Score	Xs	Total	Total X		
1	Ortiz, Heidi	269	16	284	27	553	43		
2	Starry, Donna	269	14	266	17	535	31		
.,		ow Recur	•	•	3.4				
#	Archer	Score	Xs	Score	Xs	Total	Total X		
1	Yi, Lori	242	6	242	4	484	10		
2	Dimatteo, Deb	248	7	233	3	481	10		
3	Andrea, Sherrill	247	5	230	1	477	6		
4	Hwang, Sophia	207	6	235	6	442	12		
5	Dodson, Winnie	202	3	214	3	416	6		
6	Martin, Shannon	125	1 (TD4D)	123	1	248	2		
44		ditional		Saara	Vo	Total	Total V		
# 1	Archer	Score 243	8	Score 250	Xs 11	Total 493	Total X 19		
2	Witt, Amy	243	9	189	0	493	9		
2	Tice, Leann	Iver Senio		(60-69)	U	410	9		
		reestyle		(00-09)					
#	Archer	Score	Xs	Score	Xs	Total	Total X		
1		298	39	300	43	598	82		
2	Holbert, Steve Hansen, Matthew	299	40	293	48	592	88		
3	Beavin, Jerry	296	35	295	41	591	76		
4	Summerlin, James	289	30	299	39	588	69		
5	Buddenbaum, Dave	285	22	291	30	576	52		
6	Joyce, Patrick	285	26	287	24	572	50		
		ter Frees							
#	Archer	Score	Xs	Score	Xs	Total	Total X		
1	Hicks, Billy	299	37	298	38	597	75		
2	Ragsdale, Toby	297	39	294	37	591	76		
3	Kyle, Don	293	41	297	40	590	81		
4	Jenkins, Steve	290	29	293	32	583	61		
5	Cook, Jeff	283	16	280	21	563	37		

	i i	Barebow	(BB)					
#	Archer	Score	Xs	Score	Xs	Total	Total X	
1	Bateman, Bubba	290	23	294	37	584	60	
2	Miller, Mike	280	18	277	17	557	35	
	•	ow Recu	rve (BBF	۲)				
#	Archer	Score	Xs	Score	Xs	Total	Total X	
1	Day, David	256	9	262	11	518	20	
2	Goode, Steve	242	8	245	4	487	12	
	Tra	ditional	(TRAD)					
#	Archer	Score	Xs	Score	Xs	Total	Total X	
1	Lake, Bob	247	5	242	7	489	12	
2	Ramsbacher, Tom	234	7	251	8	485	15	
3	Witt, Terry	201	4	210	8	411	12	
	Freestyle I			•				
#	Archer	Score	Xs	Score	Xs	Total	Total X	
1	Bergh, Steve	275	14	281	10	556	24	
2	Grubb, Michael	275	18	276	12	551	30	
				(60-69)				
л.		reestyle	•	C	V -	Total	T-L-LV	
#	Archer	Score	Xs	Score	Xs	Total	Total X	
2	Culwell, Linda	290	25 18	289	28	579	53	
	Casanova, Love	277 ter Frees		275 JEC)	20	552	38	
#	Archer	Score	Xs Xs	Score	Xs	Total	Total X	
1		283	20	274	12	557	32	
_	Middleton, Carol 283 20 274 12 557 32 Barebow Recurve (BBR)							
#	Archer	Score	Xs	Score	Xs	Total	Total X	
1	Wilhite, Rebecca	183	3	199	2	382	5	
_	•	ditional	_				_	
#	Archer	Score	Xs	Score	Xs	Total	Total X	
1	Hanson, Anna	246	2	252	9	498	11	
	Freestyle I	imited R	ecurve	(FSLR)				
#	Archer	Score	Xs	Score	Xs	Total	Total X	
1	Riggs, Cher	271	16	240	4	511	20	
2	Tucker, Shawna	141	4	145	2	286	6	
	M	aster Ser	nior Male	e (70+)				
		reestyle	(FS)					
#	Archer	Score	Xs	Score	Xs	Total	Total X	
1	Brown, Jim	294	32	294	35	588	67	
2	Turner, Ronald	290	42	297	39	587	81	
3	Wyrick, Larry	290	22	279	28	569	50	
4	Wenner, David [INC]	285	29	0	0	285	29	
		tyle Limi	•					
#	Archer	Score	Xs	Score	Xs	Total	Total X	
1	Melser, Bill	281	21	277	30	558	51	

Bowhunter Freestyle (BHFS)									
#	Archer	Score	Xs	Score	Xs	Total	Total X		
1	Gross, Mike	284	26	280	21	564	47		
2	Vinson, Dean	253	12	269	13	522	25		
3	Rivera, Jesus	250	6	251	8	501	14		
4	Powell, John	156	1	147	0	303	1		
5	Chilcutt, Jimmy [INC]	273	12	0	0	273	12		
	В	arebow	(BB)						
#	Archer	Score	Xs	Score	Xs	Total	Total X		
1	Gregory, Lee	217	10	226	5	443	15		
2	Luna, Fernando	190	5	227	4	417	9		
	Barebow Recurve (BBR)								
#	Archer	Score	Xs	Score	Xs	Total	Total X		
1	Rogers, Ben	222	4	235	3	457	7		
2	Garrett, Devry	230	5	220	8	450	13		
3	Wilhite, George	155	2	182	2	337	4		
	Tra	ditional	(TRAD)						
#	Archer	Score	Xs	Score	Xs	Total	Total X		
1	Palmer, Mike	259	8	257	7	516	15		
2	Vinyard, Kent	242	8	243	4	485	12		
3	Ford, John	219	9	198	3	417	12		
	Freestyle L	imited R	ecurve	(FSLR)					
#	Archer	Score	Xs	Score	Xs	Total	Total X		
1	Tanner, Mark	270	12	279	14	549	26		
				le (70+)					
	Barebow (BB)								
#	Archer	Score	Xs	Score	Xs	Total	Total X		
1	Wall, Rhonda	251	11	243	6	494	17		



COMING SOON!

Break the Barriers & NFAA 1-arrow 3D National Championships

April 12-13, 2025, More Info Friant, CA

NFAA MARKED 3D NATIONAL CHAMPIONSHIPS

May 2-4, 2025, More Info Redding, CA

NFAA Southern Field Sectionals

June 7 - 8, 2025, New Iberia, LA

TFAA STATE FIELD CHAMPIONSHIP

June 28 - 29, 2025, More Info Irving Bowhunters, Dallas, Texas

NFAA OUTDOOR NATIONAL FIELD CHAMPIONSHIPS

July 18—20, 2025, <u>More Info</u> Mechanicsburg, Pennsylvania

TFAA STATE 900

August 23-24, 2025, More Info Arrow Minded Outdoors, Bulverde, Texas

TFAA STATE 3D

September 6-7, 2025 More Info Fletcha Brothers Archery, Canyon Lake, TX

FIRST DAKOTA CLASSIC

September 18—20, 2025, More Info Yankton, South Dakota

NFAA OUTDOOR NATIONAL TARGET CHAMPIONSHIPS

September 19—21, 2025, More Info Yankton, South Dakota

UPCOMING OUTDOOR TOURNAMENTS

Host	Location	Dates
Buffalo Field Archery - 1	Houston, TX	3/22/2025 - 3/23/2025
IBA - 1 (Bobby Hunt Memorial)	Dallas, TX	3/29/2025 - 3/30/2025
Cowtown - 1	Ft. Worth, TX	4/05/2025 - 4/05/2025
Archer's Haven - 1	Canyon Lake, TX	4/05/2025 - 4/06/2025
Huaco Bowmen - 1	Waco, TX	4/12/2025 - 4/13/2025
Archer's Haven - 2	Canyon Lake, TX	4/26/2025 - 4/27/2025
Cowtown - 2	Ft. Worth, TX	5/03/2025 - 5/03/2025
Irving Bowhunter's - 2	Dallas, TX	5/10/2025 - 5/11/2025
Buffalo Field Archery - 2	Houston, TX	5/17/2025 - 5/18/2025
HUACO Bowmen - 2	Waco, TX	5/24/2025 - 5/25/2025
Archer's Haven - 3	Canyon Lake, TX	5/31/2025 - 6/01/2025
Sherwood - 1	Bedias, TX	5/31/2025 - 6/01/2025
NFAA Southern Field Sectionals	New Iberia, LA	6/07/2025 - 6/08/2025
Irving Bowhunters - 3	Dallas, TX	6/14/2025 - 6/15/2025
Buffalo Field Archery - 3	Houston, TX	6/21/2025 - 6/22/2025
TFAA State Field Championship - 2025	Dallas, TX	6/28/2025 - 6/29/2025
TFAA State 900 Championship	Bulverde, TX	8/23/2025 - 8/24/2025
TFAA State 3D Tournament	Canyon Lake, TX	9/06/2025 - 9/07/2025

ADDITIONAL DATES AND LOCATIONS MAY BE ADDED

CHECK <u>TEXASFIELDARCHERY.ORG</u> FOR UDPDATES

TFAA OUTDOOR STATE CHAMPIONSHIP

Irving Bowhunters Association 2041 South Walton Walker Blvd Dallas, TX 75211

June 28-29, 2025

CHECK TEXASFIELDARCHERY.ORG FOR DETAILS

Note: The State Outdoor Championship is its own tournament. Shooting in SYWAT

tournaments is not required to participate in the State Outdoor Championship.

About SYWAT Outdoor

The Outdoor *Shoot Your Way Across Texas* – or SYWAT – is a Field archery tournament series held at various locations around the state.

A Field archery round consists of shooting 4 arrows at 28 targets for a total of 112 arrows. The maximum score is 560 points.

The TFAA field round consists of 14 Field target faces and 14 Hunter target faces **or** 28 Field target faces **or** 28 Hunter target faces. Field target faces are black and white with a black center; Hunter target faces are all black with thin white rings and a white center. Target face size varies depending on the distance of each target. Scoring rings on the target face are X (5 points), 5, 4 and 3.

There are signs at each target that indicate distance and shooting position for each age class. Shooting positions may include all four arrows from one position, a series of four walk-up positions, or a fan layout of four positions.

Each shoot at each shop/club on a given weekend is its own tournament. Line times vary, and are frequently shotgun start, so be sure to check the host location's web site to confirm. Archers can shoot in one or more lines at the same location on the same weekend; only the highest score for that tournament will count.

Archers' three highest scores from tournaments throughout the season are posted on the TFAA web site. The shooter from each Division/Style with the top score from their three SYWAT shoots plus **both** State Championship scores wins a Shooter of the Year award.

TFAA Membership

TFAA Membership is not required to shoot in SYWAT tournaments, but is required to be eligible for awards at the TFAA Outdoor State Championship.

Sign-up for membership is available via the NFAA Web site at www.nfaausa.com

ADULTS \$25 / YOUTH \$20 (17 & UNDER)



SYWAT Field Tournaments





Dates: March 22 - 23, 2025 May 17 - 18, 2025 June 21 - 22, 2025

Start Times: 9:00 a.m. start both days

Directions:

- From Sam Houston Tollway exit Clay Road.
 Turn west on to Clay Road, the range will be on your left.
- From I-10 exit Eldridge Pkwy.
 Turn north on to Eldridge Pkwy. and proceed to Clay Road.
 Turn east on Clay Road, the range will be on your right.
- From 290 exit Eldridge Pkwy.
 Turn south on to Eldridge Pkwy. and proceed to Clay Road.
 Turn east on Clay Road, the range will be on your right.



13155 Clay Road, Houston, Texas Contact: 713-489-6307

SEE ADS FOR START TIMES



2041 South Walton Walker Blvd Dallas, TX, 75211 469-795-1035

SYWAT Outdoor Tournaments

14 Field/14 Hunter - NFAA Rules, Divisions, & Shooting Styles

March 29 - 30, 2025 Bobby Hunt Memorial

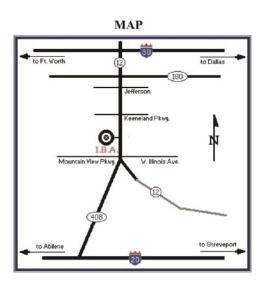
May 10 - 11, 2025

June 14 - 15, 2025

9:00 a.m. start both days

Directions:

Range entrance is on the southbound service road of Loop 12. Coming from the north or south on Loop 12, take the Keenland exit and then follow the southbound service road until you see the entrance to IBA on your right.



ADULTS \$25 / YOUTH \$20 (17 & UNDER)



9900 Watercress Drive • Ft Worth, TX 76108

April 5, 2025 and May 3, 2025 (SATURDAY ONLY)

Contact Chuck Hubbard at 817-709-7169 for more information

Start Time: 9:00 AM

The regular access to Cowtown Bowmen Archery Club by Silver Creek Rd. is closed for the summer by Tarrant County to repair two bridges. Alternate route to Cowtown is shown below.

- 1. Exit Loop 820 north onto 199/Jacksboro Hwy.
- 2. Exit 199/Jacksboro Hwy. west onto Confederate Park Rd.
- 3. Turn south onto Lakeridge Rd.
- 4. Turn west onto Watercress Rd.
- 5. Cowtown Bowman Archery Club will be on your right 9900 Watercress Rd. Fort Worth, Texas 76108



SEE ADS FOR START TIMES



2025 TFAA Outdoor SYWAT Tournaments

April 5 - 6, April 26 - 27, and May 31 - June 1

9:00 a.m. start

23655 FM 306 - Canyon Lake, Texas 78133 - 210-393-4168

ADULTS \$25 / YOUTH \$20 (17 & UNDER)



2025 SYWAT Field Tournaments

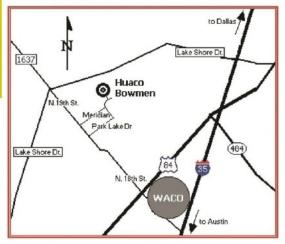
April 12 - 13 May 24 - 25

9:00 a.m. start

Concessions Available

125 Lovers Leap Road Waco, Texas 76708

214-478-9207



Directions: From I-35 take the Lake Shore Drive exit. Go west on Lake Shore Drive until you get to N. 19th Street. Turn left (east) on N. 19th Street and go to Meridian. Turn Left on Meridian and dead end into Park Lake Drive. Turn left on Park Lake Drive and the range will be on the left.

SEE ADS FOR START TIMES

Sherwood Forest Archery Games

9739 County Road 231 Bedias, TX 77831 713-201-8024

TFAA Shoot Your Way Across Texas



28 Hunter Targets

May 31 - June 1, 2025



9:00 a.m. start both days

Snacks and drinks will be available.

YOUR TFAA BOARD OF DIRECTORS

President

Jay Lindsey

1696 Blevins Drive

Keller, TX 76248

817-229-8298

jwljr@yahoo.com

Tournament Director

Lee Gregory

112 Ridge Oak Dr.

Georgetown, TX 78628

512-966-2799

JLGreg45@gmail.com

Field Governor District 3

David Allen

23315 Hill Creek Road

Spring, TX 77373

281-755-4607

dwallen3@netzero.net

Field Governor Emeritus,

District 6

Steve Jenkins

Vice President

Mark Tanner

info@texasfieldarchery.org

Bowhunting Director

Jerry Beavin

jerrybeavin@gmail.com

Field Governor District 4

Donna Starry

PO Box 853

Orange Grove, TX 78372

361-389-7601

djstarry@outlook.com

Field Governor District 7

Steve Goode

5437 FM 3227

Canton, TX 75103

903-288-1203

dlgoode56@gmail.com

Secretary/Treasurer Field Governor District 1 Field Governors District 5 Webmaster

Betty Johnson

1823 Yosemite Way

Longview, TX 75605

903-738-3222

Joe Treadway

Lubbock, TX 79416

806-543-1722

bjohnson1942@sbcglobal.net joseph.treadway@yahoo.com

Steve Bergh

115 North Norwich Avenue 8104 Shadow Wood Drive North Richland Hills, TX

76182

714-788-8826

slbkmb@aol.com

Mark Tanner

info@texasfieldarchery.org

Editor

Belinda Hale

belindahale43@gmail.com

NFAA Director

Jay Lindsey

1696 Blevins Drive

Keller, TX 76248

817-229-8298

jwljr@yahoo.com

Field Governor District 2 Field Governor District 6

Ray Morales

338 NW 6th St.

Hamlin, TX 79520

325-428-6096

raymorales1055@gmail.com

Tom Ramsbacher

13833 Crown Bluff

San Antonio, TX 78216

210-875-5939

TRamsbach@yahoo.com

NFAA Council - Southern

Lee Gregory

112 Ridge Oak Dr.

Georgetown, TX 78628

512-966-2799

JLGreg45@gmail. com